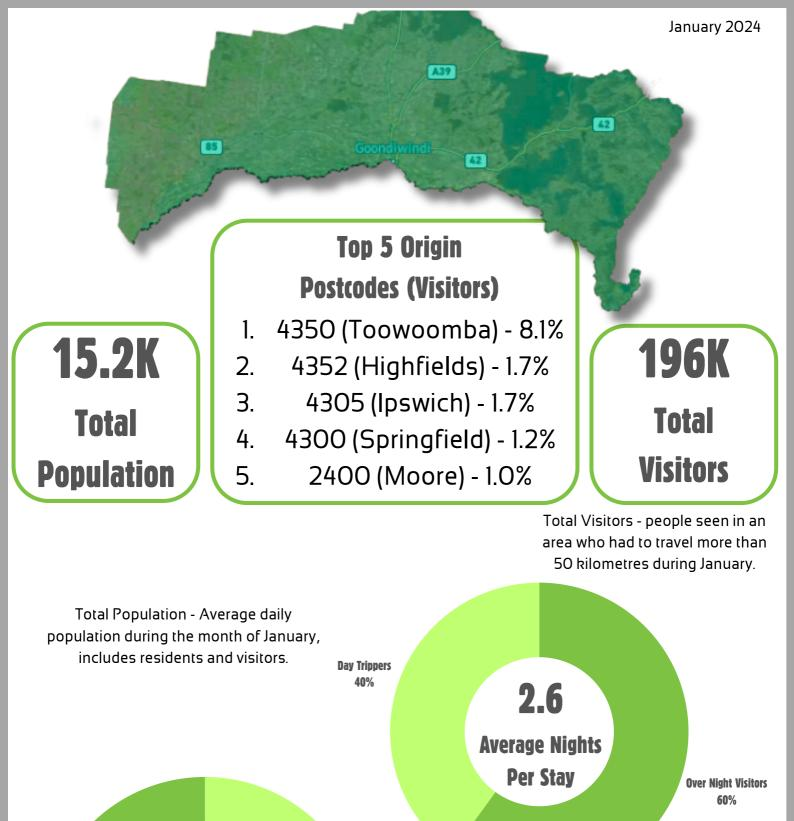


Goondiwindi Region MONTHLY DATA SNAPSHOT January 2024





spend Per Night Per Stay Intrastate 67%

2.

-5.7% Difference in visitors (January 2023 vs January 2024)

Top 3 Helix Personas

401 - Home Improvers (6%)

- Average Age 39
- Average Household Income 129k
- Heavy Spender
- Likes to travel within Australia
- Prefers to arrange it all by themselves
- Prefers holidaying amongst nature
- Enjoys the beach and likes to go for day trips
- Likes Fishing and Surfing

602 - Tough Times (5%)

- Average Age 35
- Average Household Income 75k
- Careless with money (Gambling)
- Likes day tripping by car
- Thinks holidays are for downtime
- Prefers to leave arrangements to others
- Prefers holiday away from the crowd
- Enjoys home delivery and fast food
- Enjoys the gym and fishing

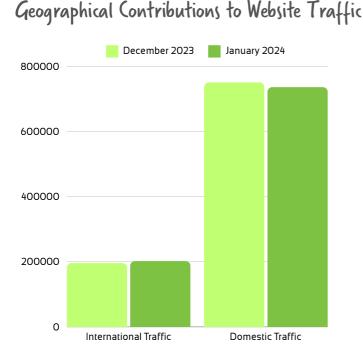
3.

407 - House Proud (5%)

- Average Age 39
- Average Household Income 99k
- Financially careful
- · Likes to holiday within Australia
- Prefers holidays away from crowds
- Prefers holidaying amongst nature
- Enjoys daytrips and horse races
- Likes to eat at a pub or get fast food
- Likes to plays rugby league or go fishing

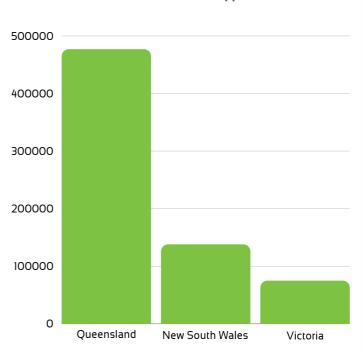
January 2024

Queensland.com Destination Insights



- International traffic: 202,000 visits, 21% of total traffic, up 3% from December 2023.
- New Zealand and UK traffic surged by over 50%.
- Domestic traffic: 736,000 visits, 78.4% of total, down 2% from December 2023.
- Queensland natives: 477,000 visits, 64.9% of domestic traffic, down 2%.
- Visits from New South Wales: 138,000 visits, down 3%.
- Visits from Victoria: 75,000 visits, down 6% from December 2023.

- January 2024: Queensland.com had 939,000 visits, down 0.8% from December 2023 (947,000 visits).
- Lead generation surged: 80,000 leads to the industry, up 25% from December 2023.
- Accommodation leads increased by 26%.
- Attractions leads increased by 34%.
- Tours leads increased by 32%.



Domestic Website Traffic Breakdown

December 2023 Monthly visits: 947,000



-0.8% Decline in Visits

Key Insights

A 5.7% decrease in visitors in January 2024 compared to January 2023 was recorded.

In Goondiwindi, visitors comprise 60% overnight guests and 40% day trippers. The overnight visitors typically stay for an average of 2.6 nights per visit, spending an average of \$140 per night during their stay.

Among visitors, 33% originate from Interstate, while 67% come from Intrastate. The predominant intrastate visitors hail from postcodes 4350 (Toowoomba), 4352 (Highfields), 4305 (Ipswich), 4300 (Springfield) and 2400 (Moore). Notably, these cities lie further toward the coast, suggesting that the majority of visitors venture inland to experience Queensland's countryside.

Increased visitor numbers can be achieved significantly by focusing on the top three Helix Personas: 401 (Home Improvers), 407 (House Proud), and 602 (Tough Times). Enhancing the promotion of pubs can notably boost visitor numbers, given that this aligns with the major interests of two personas, constituting over 10% of the total visitors to the region. Moreover, promoting nature-based activities such as fishing, hiking, or exploring zoo and wildlife parks can further bolster visitor numbers, as these activities align closely with the interests of the top three personas.



The data in this monthly overview has been sourced from Roy Morgan and is correct as of 25/02/24 This is simply a snapshot of the data provided. More region specific data can be accessed using the Roy Morgan Dashboard.