

## **Key Points from April 2022**



Lockyer Valley's average occupancy level for April 2022 was 47%, remaining level since last month.



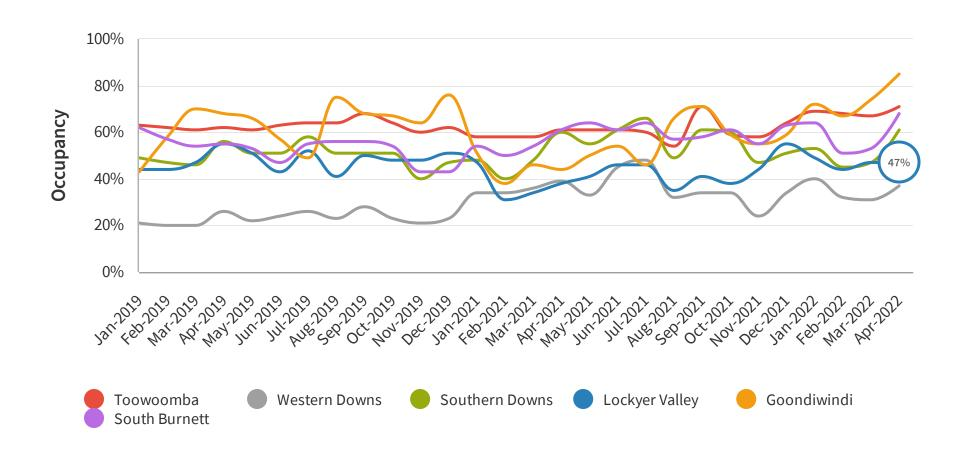
The reservation window for April 2022 was 35 days, which is a increase of 30% since last month.



The LGA's with the most amount of devices seen within the Lockyer Valley region in April 2022 were Toowoomba with 23.30%, Brisbane with 18.35% and Ipswich with 11.73%.

#### **Average Occupancy Rate**

The occupancy rate is the ratio between the number of occupied rooms and the number of rooms offered that are open.



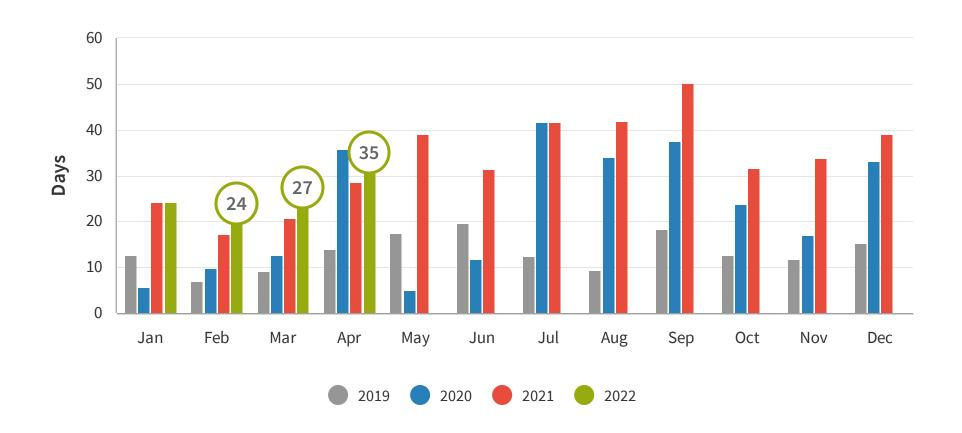


INSIGHT

Lockyer Valley's average occupancy level for April 2022 was 47%, remaining level since last month.

## **Reservation Window (days)**

The reservation window is the period of time between when the reservation is made by the guests and the actual arrival date to the destination. For example, a reservation of 29 means that people are booking accommodation on average 29 days before they arrive at the destination.



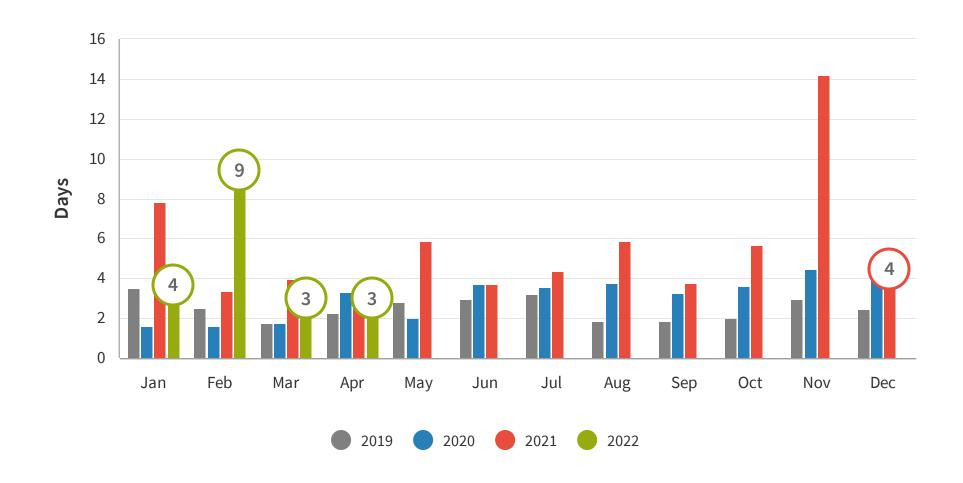


**INSIGHT** 

The reservation window for April 2022 was 35 days, which is a increase of 30% since last month.

# **Length of Stay**

Length of stay is the amount of time that was booked at the accommodation.





**INSIGHT** 

Length of Stay in April 2022 was 3 days, remaining level since last month.

## **Average Daily Rate**

The average daily rate (ADR) measures the average rental revenue earned for an occupied room per day.



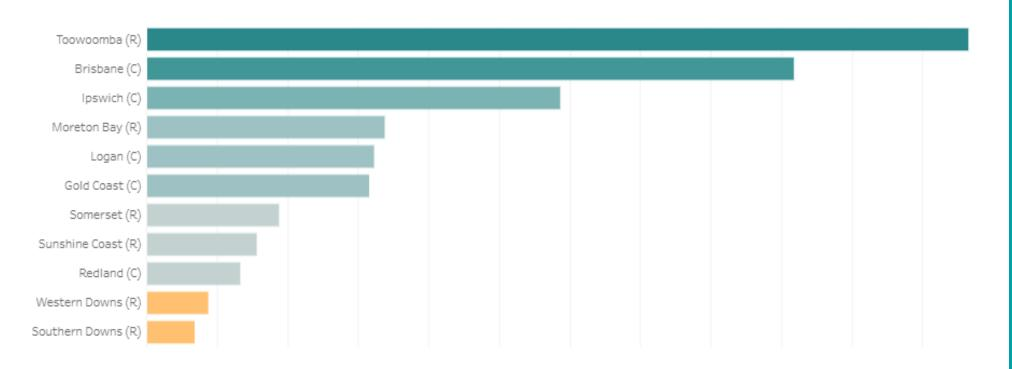


**INSIGHT** 

April 2022 had an ADR of \$147, which is an increase of 14% since last month. This increase in ADR was likely caused by the Easter holiday period.

## **Source Market**

The source market demonstrates which LGA visitors are travelling from, by checking device area data.



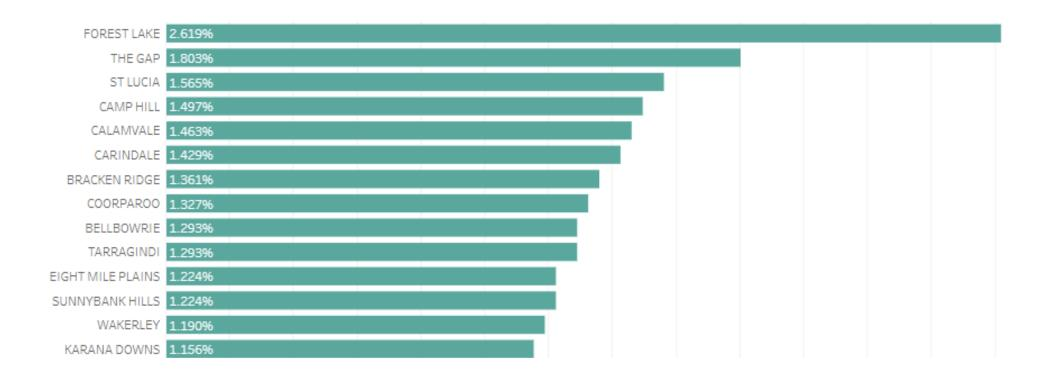


#### **INSIGHT**

The LGA's with the most amount of devices seen within the Lockyer Valley region in April 2022 were Toowoomba with 23.30%, Brisbane with 18.35% and Ipswich with 11.73%.

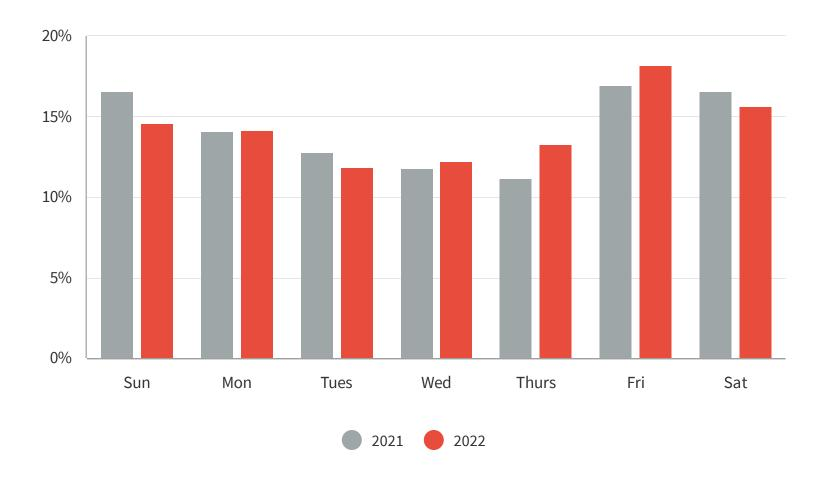
# **Top Visitor Suburbs Brisbane**

Top Visitor Segments show the segmentation of people who visited the most from Brisbane.



# Day of the Week

These graphs visualise which days of the week people are visiting the most for the month.





**INSIGH**1

The most popular day of the week to visit in April 2022 was Friday with 19% of visitation.