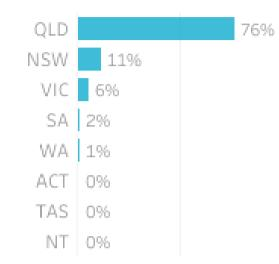
Lockyer Valley Insights and Data Report October 2023

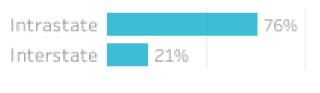
AWASSI CHERSERY Southern Lucenshad Country

Visitation Overview - October 2023


Origin State



Origin Category



Season



OK 10K 20K 30K Avg Daily Count

Helix Community



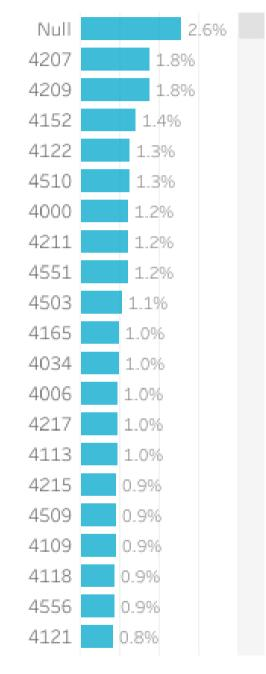
20% 14% 12% 12% 12% 0% 20% 10% 30%

26%

Helix Persona

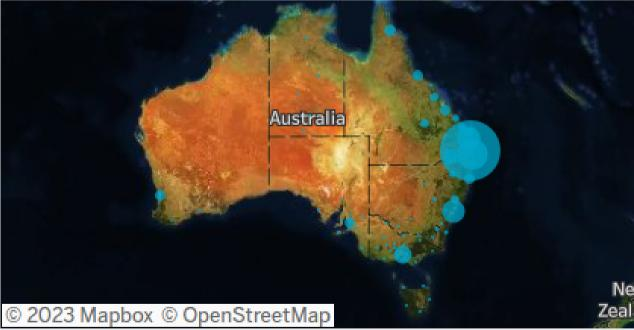
402 Working Hard 401 Home Improvers 5% 501 Making Ends Me .. 4% 304 Lifestyle Seekers 496 407 House Proud 4% 105 Visible Success 4% 602 Tough Times 4% 404 Traditional Valu.. 396 405 Safe and Secure 3% 4% 0% 2% 6%

Origin Postcode



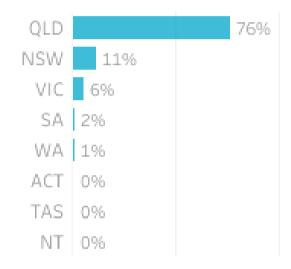






Visitation Origins

Origin State



76% of visitors to the Lockyer Valley Region during October 2023 are intrastate. **21%** are interstate, with **59%** arriving from New South Wales

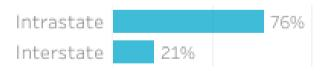
2%

1.5%

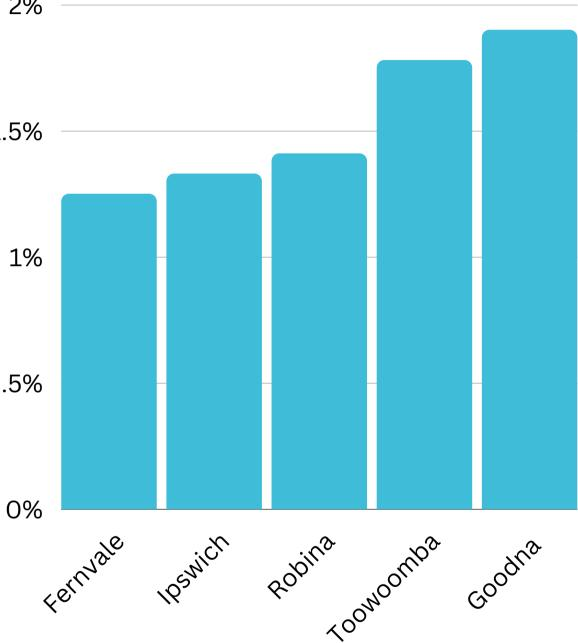
1%

0.5%

Origin Category

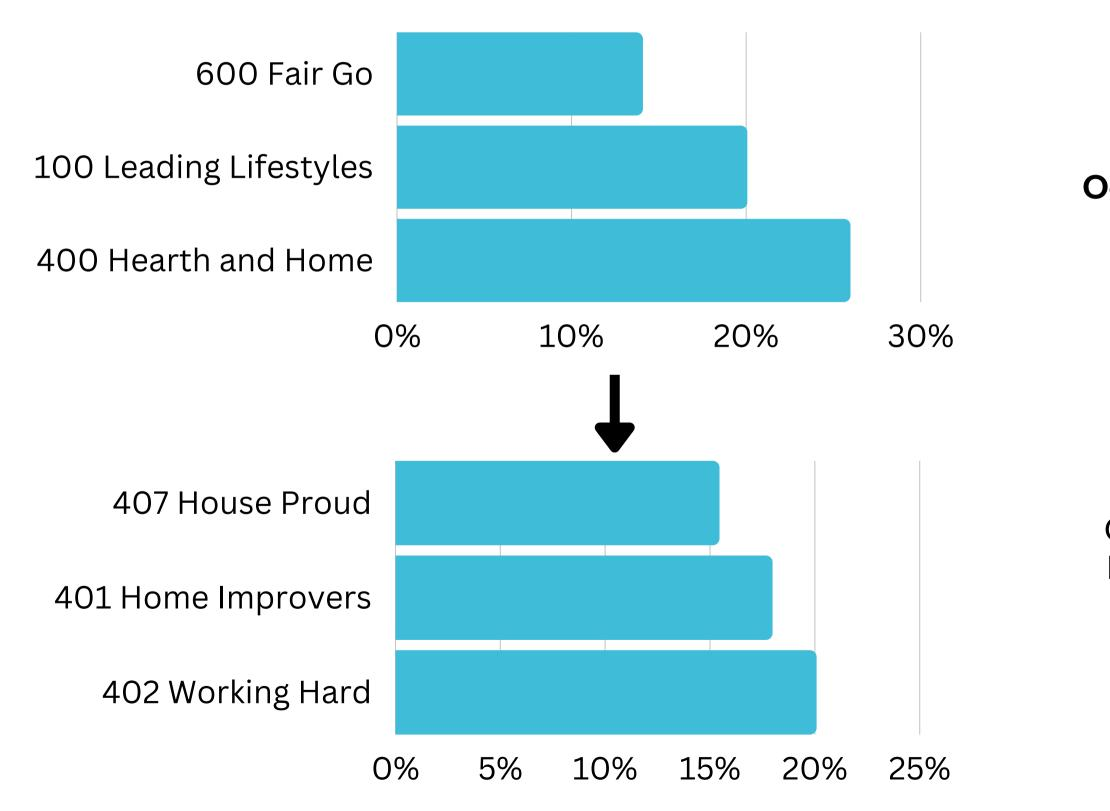


Top 5 postcodes to the Lockyer Valley Region (October 2023)





Top Helix Communities and Personas





26% of the visitors recorded during October 2023 are part of the 400 Hearth and Home Helix Community.

Of that, **20%** are a **402** Working Hard Helix Persona and **17%** are **401 Home** Improvers.



Top 2 Helix Personas for Visitors

402 Working Hard

Average age: 38 years

Average Household Income: \$109,000



More than half live in metro areas. Clustered across Brisbane, the Gold Coast, and coastal areas in Queensland.

Likes

- Pay TV/Subscription Video on Demand (SVOD)
- Commercial Radio
- Newspapers



Likes

- Catalogues



401 Home Improvers

Average age: 34 years

Average Household Income: \$97,000

Most live in metro and outer urban areas. Clustered across the Gold Coast and Northern Brisbane & City areas.

• Pay TV/Subscription Video on Demand (SVOD) • Community/local papers



Contact us

E-mail	admin@sqct.com.au
Website	www.southernqueenslandcountry.com.au
Phone	07 4632 1988
Address	3/70 Neil Street Toowoomba QLD 4350

