

Key Points from March 2022



Goondiwindi's average occupancy level for March 2022 was 74%, which is a increase of 10% since February last month. 2022 has been a great year for occupancy in Goondiwindi, with the region leading all of SQC for the second time.



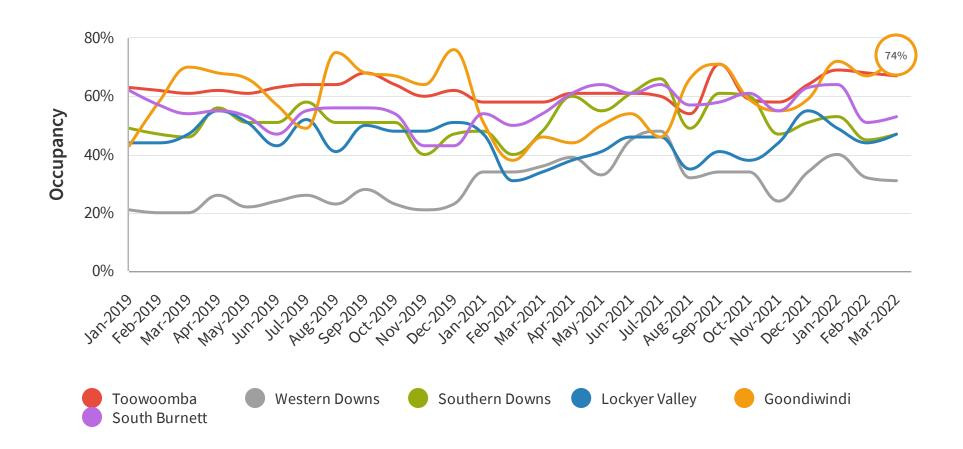
The Reservation Window for March 2022 was 28 days, which is a 3% decrease since February. When compared to March 2019 there has been increase of 250%.



The average length of stay for March 2022 was 3 days, which is a 62% decrease when compared to last month.

Average Occupancy Rate

The occupancy rate is the ratio between the number of occupied rooms and the number of rooms offered that are open.



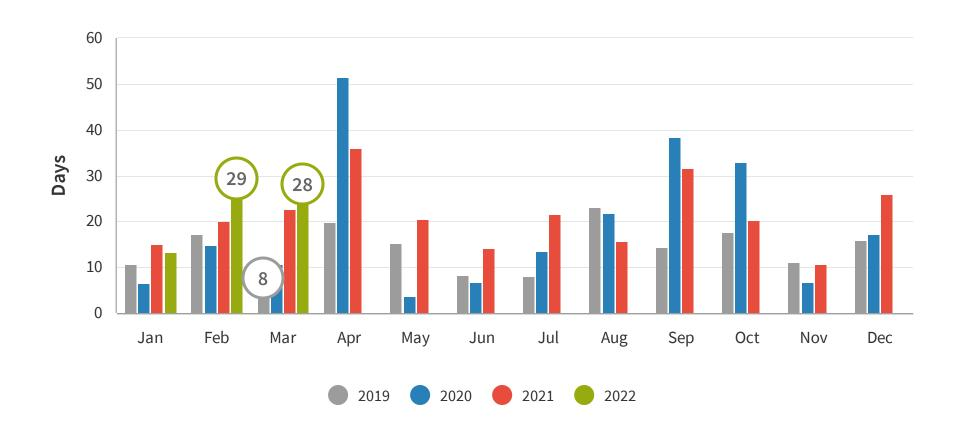


INSIGHT

Goondiwindi's average occupancy level for March 2022 was 74%, which is a increase of 10% since February last month. 2022 has been a great year for occupancy in Goondiwindi, with the region leading all of SQC for the second time.

Reservation Window (days)

The reservation window is the period of time between when the reservation is made by the guests and the actual arrival date to the destination. For example, a reservation window of 36 means that people are booking accommodation on average 36 days before they arrive at the destination.



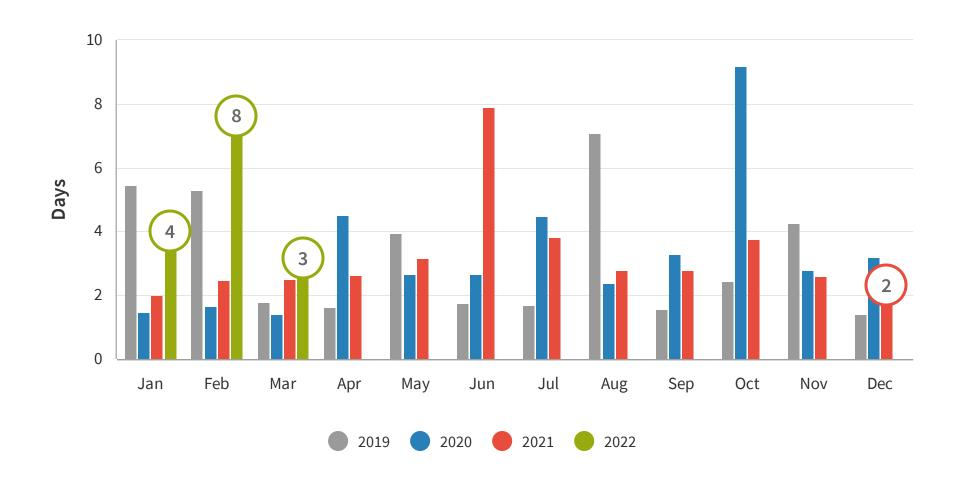


INSIGHT

The Reservation
Window for March
2022 was 28 days,
which is a 3% decrease
since February. When
compared to March
2019 there has been
increase of 250%.

Length of Stay

Length of stay is the amount of time(days) that was booked at the accommodation.



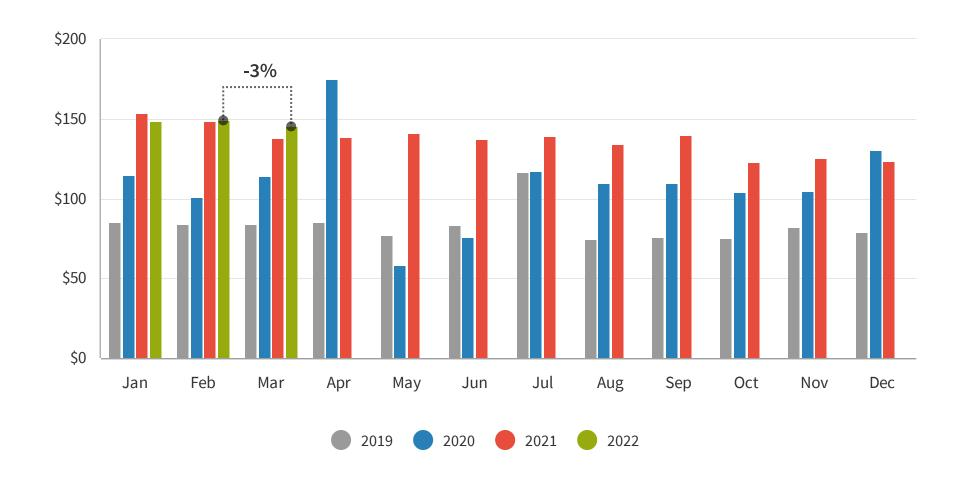


INSIGHT

The average length of stay for March 2022 was 3 days, which is a 62% decrease when compared to last month.

Average Daily Rate

The average daily rate (ADR) measures the average rental revenue earned for an occupied room per day.



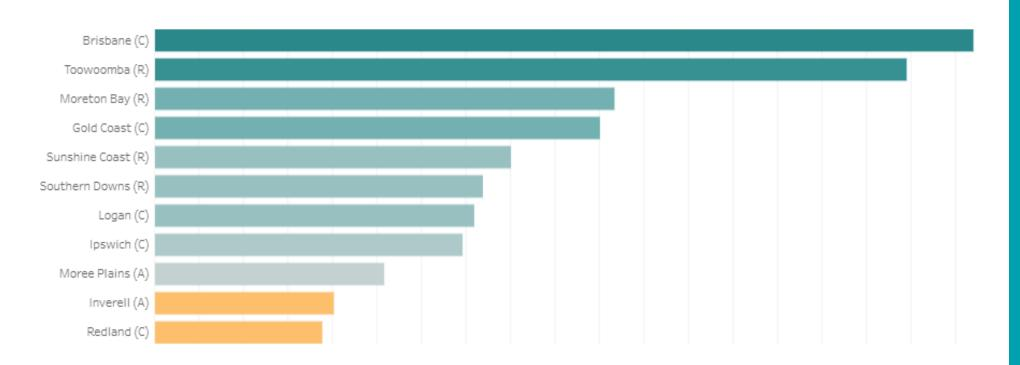


INSIGHT

The average daily rate for Goondiwindi in February 2022 is \$148, experiencing a small decline of 3% since last month.

Source Market

The source market demonstrates which LGA visitors are travelling from.






INSIGH.

The top 5 LGAs make up over 31.74% of all visitation to Goondiwindi with Toowoomba topping the visitation with 9.8% of all visitation.

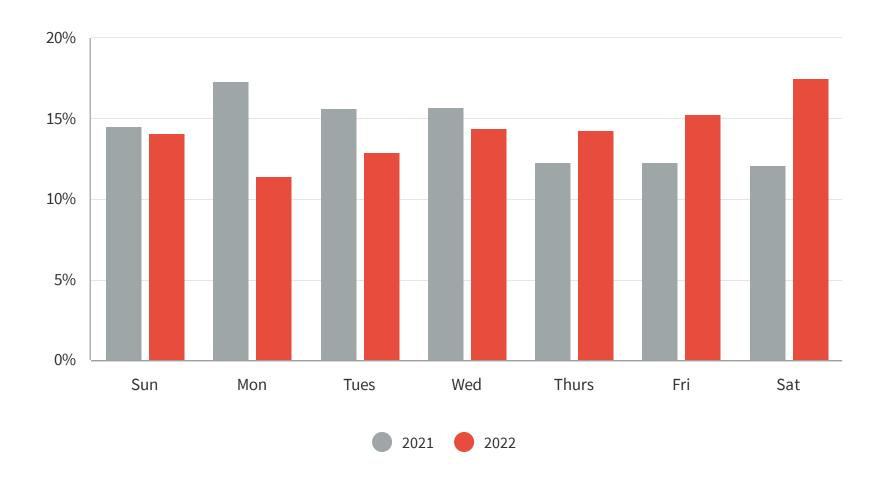
Top Suburb Visitors From Brisbane

Top Suburbs from Brisbane shows the suburbs where the highest amount of people travelled from in Brisbane.



Day of the Week

These graphs visualise which days of the week people are visiting the most for the month.





INSIGHT

The most popular day to visit in February 2022 was Saturday at 17.53% of visitation.