

# South Burnett Monthly Report

March 2022

#### **Key Points from March 2022**



South Burnett's average occupancy level for March 2022 was 53%, which is a small increase of 4% since February last month.



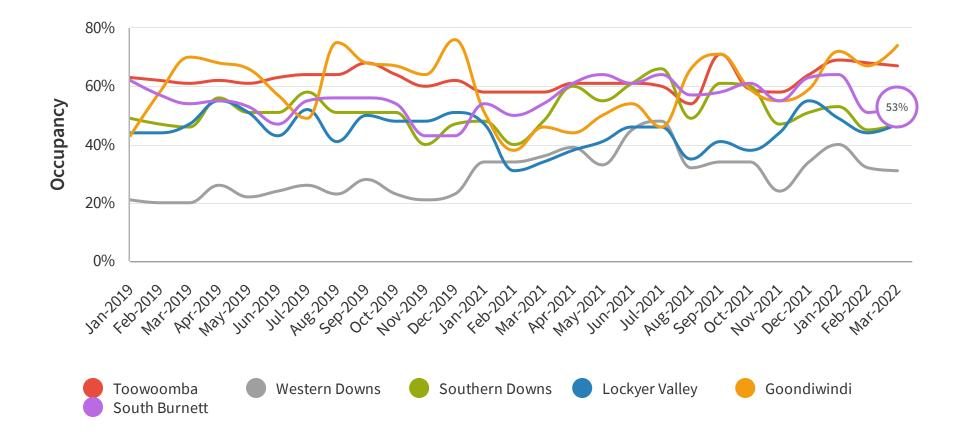
The average reservation window for March was 23 days, which is a 27% increase since last month.



Length of Stay in March 2022 was 3.4 days which was a 24% decrease since February.

### **Average Occupancy Rate**

The occupancy rate is the ratio between the number of occupied rooms and the number of rooms offered that are open.



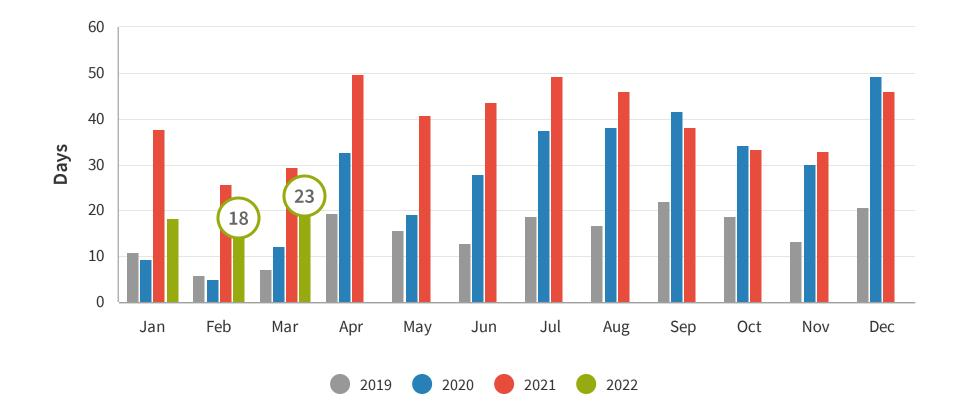


INSIGHT

South Burnett's average occupancy level for March 2022 was 53%, which is a small increase of 4% since February last month.

### **Reservation Window (Days)**

The reservation window is the period of time between when the reservation is made by the guests and the actual arrival date to the destination. For example, a reservation of 40 days means that people are booking accommodation on average 40 days before they arrive at the destination.



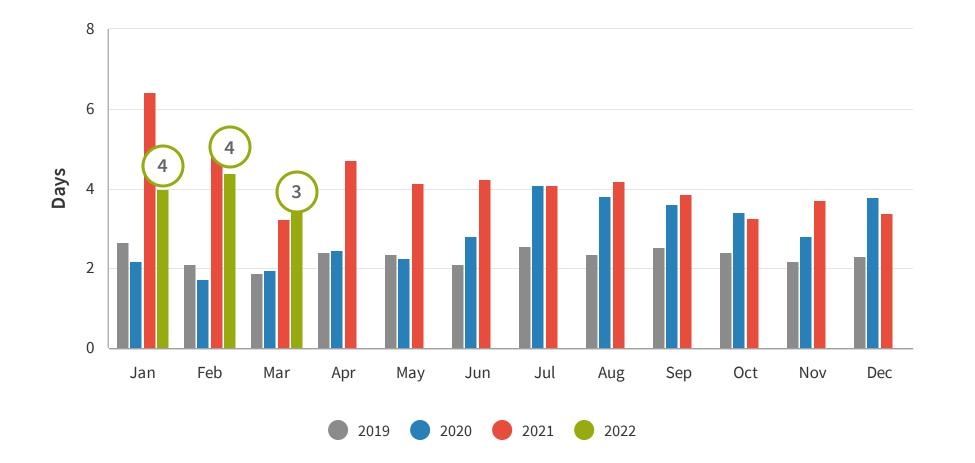


INSIGHT

The average reservation window for March was 23 days, which is a 27% increase since last month.

### Length of Stay

Length of stay is the amount of time that was booked at the accommodation.





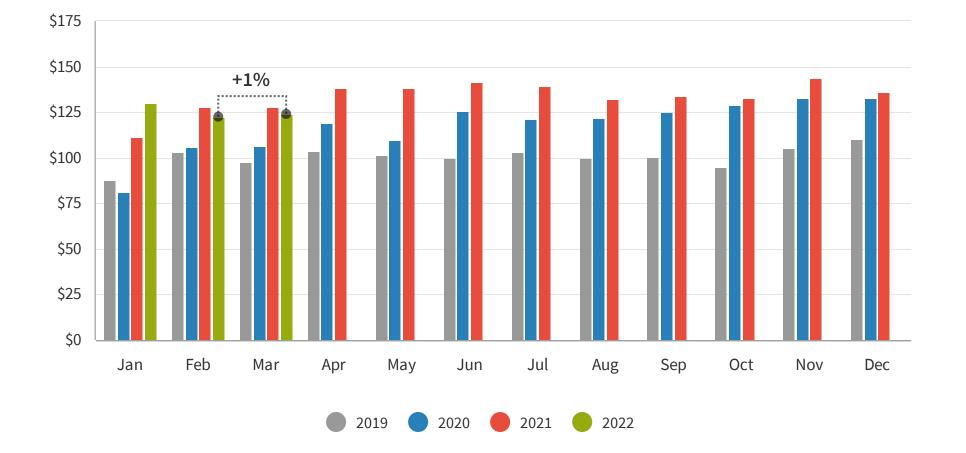
#### INSIGHT

Length of Stay in March 2022 was 3.4 days which was a 24% decrease since February.

©2020 Proprietary and Confidential. All Rights Reserved.

### **Average Daily Rate**

The average daily rate (ADR) measures the average rental revenue earned for an occupied room per day.





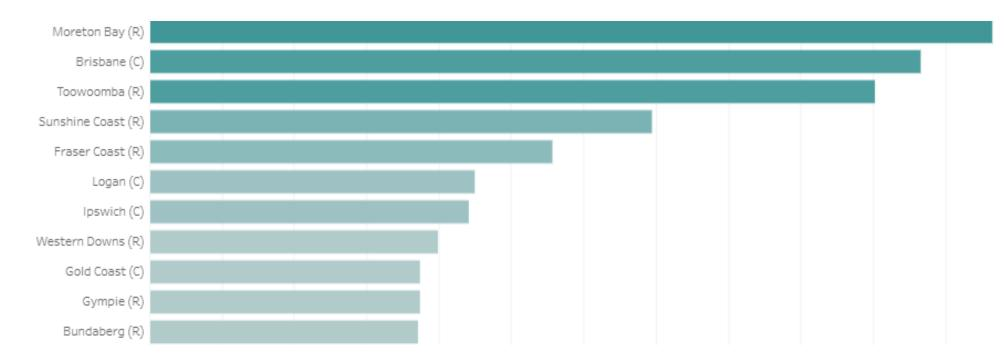
#### INSIGHT

The average daily rate for February 2022 was \$124.

©2020 Proprietary and Confidential. All Rights Reserved.

# **Source Market**

The source market demonstrates which LGA visitors are travelling from, by checking device area data.



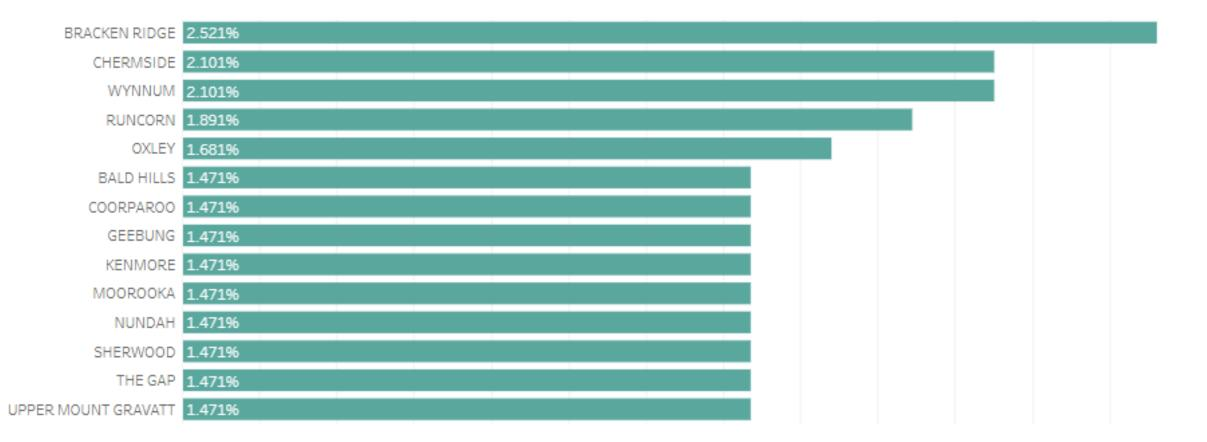


#### INSIGHT

Moreton Bay topped visitation this month at 11.65%, with Brisbane falling to 2nd place at 10.66%.

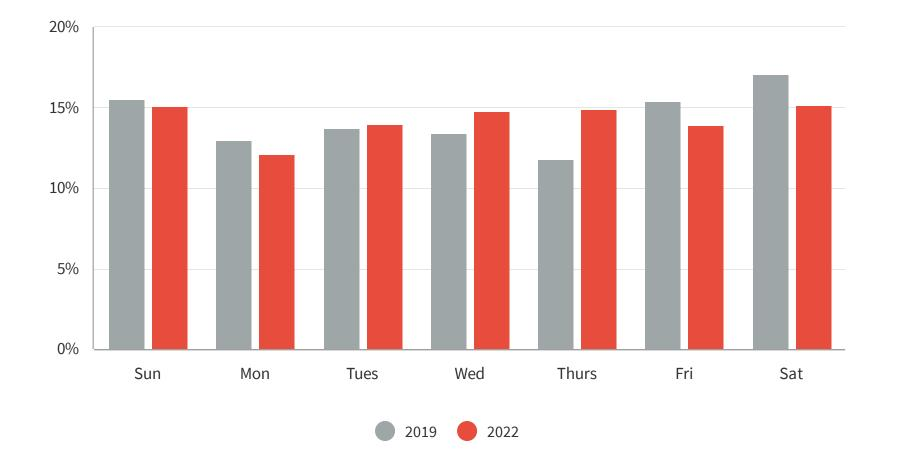
# **Top Visitor Suburbs Brisbane**

Top Visitor Segments show the segmentation of people who visited the most from Brisbane.



# Day of the Week

These graphs visualise which days of the week people are visiting the most for the month.





INSIGHT

Weekends continue to be the most highly visited time of the week for South Burnett with Saturday being the most visited day.