

#### **Key Points from April 2022**



Western Down's average occupancy level for April 2022 was 37%, experiencing a 19% increase since last month.



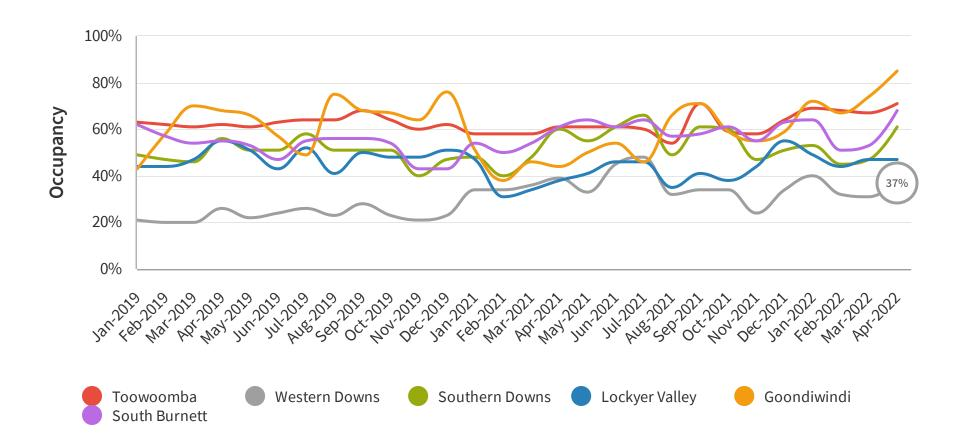
The average Reservation Window for April 2022 was 12 days which was a 50% increase when compared to last month.



The top 5 LGAs make up over 45.67% of all visitation to Western Downs with Toowoomba again on top with 15.59% of all visitation.

#### **Average Occupancy Rate**

The occupancy rate is the ratio between the number of occupied rooms and the number of rooms offered that are open.



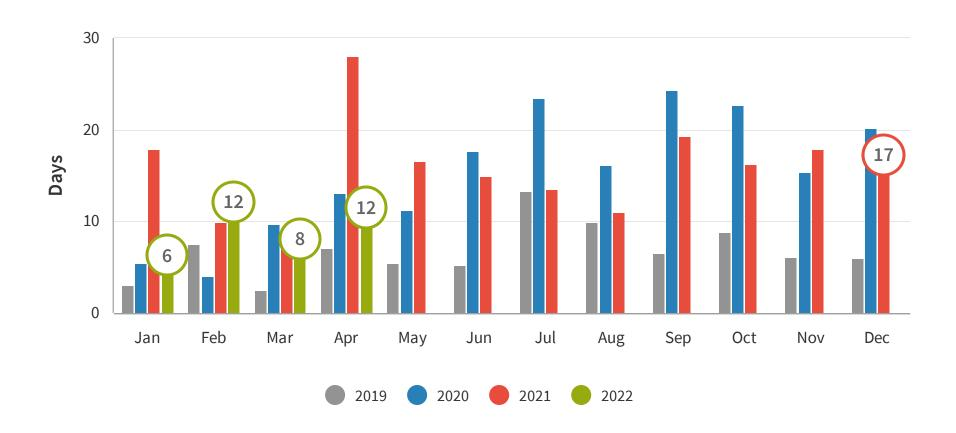


**INSIGHT** 

Western Down's average occupancy level for April 2022 was 37%, experiencing a 19% increase since last month.

### **Reservation Window (Days)**

The reservation window is the period of time between when the reservation is made by the guests and the actual arrival date to the destination. For example, a reservation of 28 means that people are booking accommodation on average 28 days before they arrive at the destination.



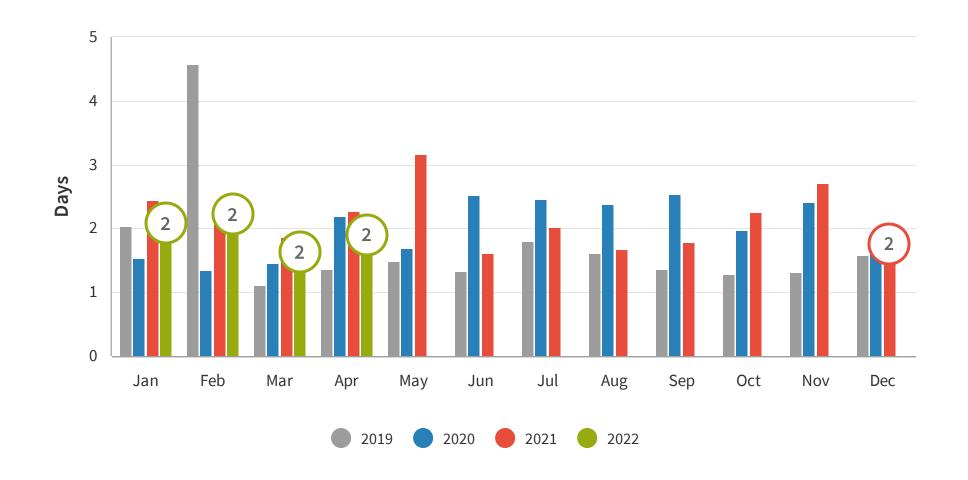


#### INSIGHT

The average
Reservation Window
for April 2022 was 12
days which was a 50%
increase when
compared to last
month.

## Length of Stay (days)

Length of stay is the amount of time (days) that was booked at the accommodation.



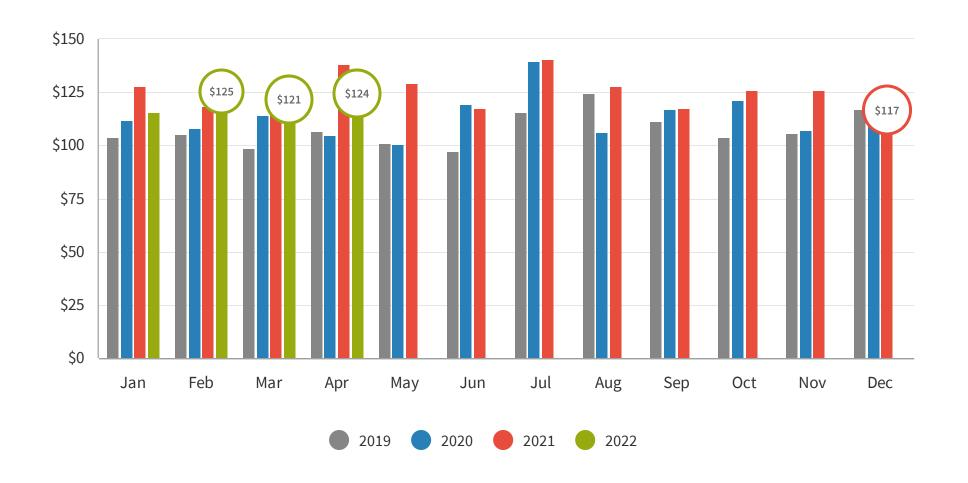


**INSIGHT** 

Length of stay for April 2022 was 2 days, remaining level for the past 4 months.

## **Average Daily Rate**

The average daily rate (ADR) measures the average rental revenue earned for an occupied room per day.



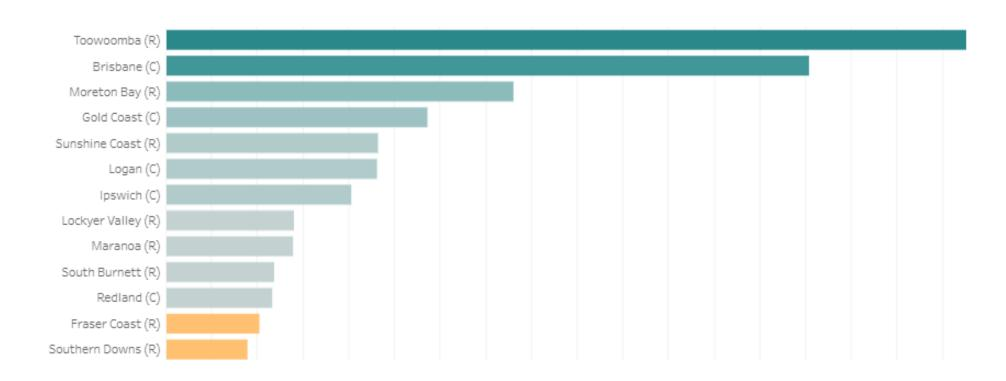


**INSIGHT** 

April 2022 had an ADR of \$124, which was a increase of 2.4% since last month.

#### **Source Market**

The source market demonstrates which LGA visitors are travelling from.



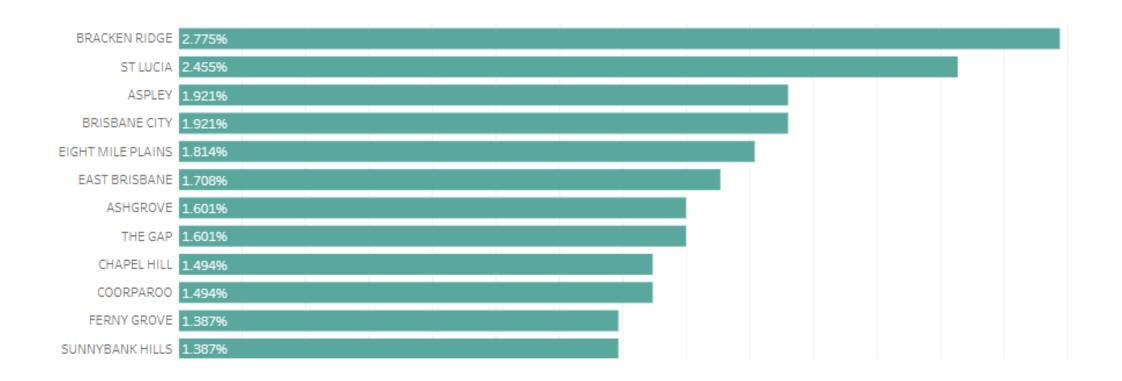


#### **INSIGHT**

The top 5 LGAs make up over 43.9% of all visitation to Western Downs with Toowoomba again on top with 17.52% of all visitation.

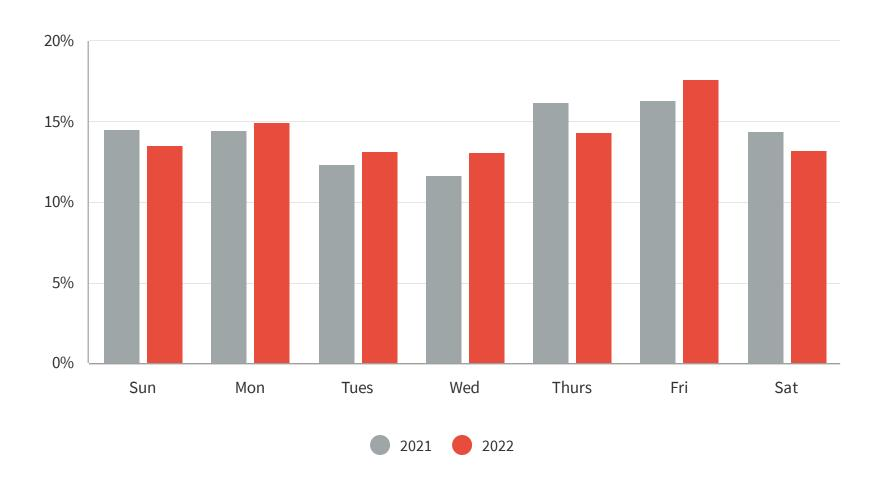
## **Top Suburbs from Brisbane**

Top Suburbs from Brisbane shows where the highest amount of people travelled from in Brisbane.



# Day of the Week

These graphs visualise which days of the week people are visiting the most for the month.





INSIGH<sup>-</sup>

The most popular day to visit in April 2022 was Friday at 17.64% of visitation.